Make a Powerful Choice



Experience the freedom



Many investors enjoy the convenience, security and "anywhere access" made possible by accessing their accounts online.

Now, we've made it easy for you to go paperless—with just a few clicks of the mouse, you can eliminate paper brokerage account statements and trade confirmations. Instead of receiving paper copies, you can view them online as soon as they are available.

The Choice is Yours

You decide how you want to receive your documents electronically or in paper form. If you change your mind, it's easy to update your preferences. Going paperless has many advantages:



Safety and Security. Reduce the risk of identity theft and protect your personal information by eliminating paper delivery of sensitive financial information



Anytime, Anywhere Access. Enjoy instant access to your documents from any computer, at any time, anywhere in the world¹



Centralized Recordkeeping. Reduce clutter at home and view account statements, trade confirmations and tax documents together online



Convenience and Flexibility. Enjoy the ability to access, download, print and e-mail your documents at any time



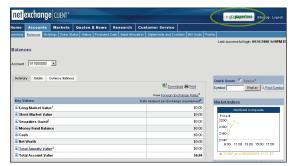
Environmentally Friendly. Reduce your paper consumption and make a responsible, environmentally-friendly choice

Getting Started is Quick and Easy

Going paperless is an easy process. Just follow these simple steps:



Log in to your NetExchange Client® account². Click on the "Go Paperless" button at the top of the screen.



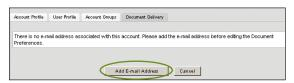


Your document delivery preferences default to paper. Click Change to choose electronic delivery.





Click on *Add E-mail Address* to enter one or more e-mail addresses.

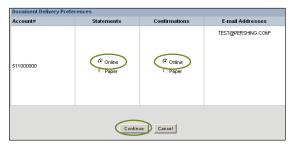


Enter your e-mail address in both fields, then click *Save*. When new documents are available to view, you will receive an e-mail notification at the e-mail address(es) you entered.



Step 4

Select *Online* for the documents you no longer wish to receive in paper form. Changes you make to your delivery preferences will be reflected on the Document Delivery screen. When you're finished, click *Continue*.





In the last step, you will see the Document Delivery Terms and Conditions. Please read these terms and conditions, enter your name where indicated, and click *I Accept*.

That's all it takes.



Once you have changed your delivery preferences to eliminate paper documents, you will receive an e-mail notification whenever a new statement or trade confirmation is available to view online. To view the document, simply log in to NetExchange Client and select *Statements and Confirms* from the top menu. You can view your account statements and trade confirmations for the time period you specify.³



Please contact your investment professional if you have any questions about NetExchange Client or need assistance with the log in or enrollment process.

Make a powerful choice to go online and go paperless today.

¹ Subject to system availability.

² If you need assistance with a NetExchange Client user ID, please contact your investment professional.

 $^{^{3}}$ Statements are securely stored for 10 years, trade confirmations for 3 years.